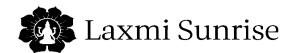


# **Interim Financial Statements**

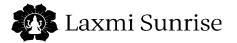
For the interim period ended 29 Poush 2081 (13 January 2025)



## **Condensed Consolidated Statement of Financial Position**

As on Quarter ended 29 Poush 2081 (13 January 2025)

		Group		Amount in Rs '000 Bank
	This Quarter	Immediate Previous	This Quarter	Immediate Previous
Assets	Ending	Year Ending	Ending	Year Ending
Cash and Cash Equivalent	13,759,372	15,584,507	13,471,225	15,047,812
Due from Nepal Rastra Bank	13,785,765	15,540,618	13,755,782	15,510,635
Placements with Bank and Financial Institutions	5,264,685	6,095,097	4,492,677	6,185,699
Derivative financial instruments	8,136,333	5,190,188	8,136,333	5,190,188
Other Trading Assets	-	-	-	-
Loans and advances to B/Fls	6,134,732	5,586,719	8,436,697	7,992,355
Loans and advances to customers	273,561,932	253,998,258	267,119,238	247,408,112
Investment Securities	83,964,805	87,308,681	83,679,782	87,110,569
Current tax assets	368,144	114,233	361,432	129,712
Investment in Subsidiaries	-		893,168	893,168
Investment in Associates	-	-	-	-
Investment Property	1,581,499	1,563,132	1,581,499	1,563,132
Property and Equipment	4,672,275	4,634,115	4,546,637	4,562,524
Goodwill and Intangible assets	585,739	606,799	576,924	602,064
Deferred tax assets	-	-	-	-
Other Assets	3,697,672	3,948,709	2,924,463	3,765,923
Total Assets	415,512,951	400,171,056	409,975,857	395,961,892
Liabilities		· · · · ·		
Due to Bank and Financial Institutions	5,788,824	5,476,081	4,698,791	4,468,971
Due to Nepal Rastra Bank	-	-	-	-
Derivative financial instruments	8,188,828	5,179,642	8,188,828	5,179,642
Deposits from customers	342,835,172	330,472,558	340,499,661	328,931,512
Borrowing	1,038,915	3,980,637	1,038,915	3,980,637
Current Tax Liabitities	992	-	-	-
Provisions	-	-	-	-
Deferred tax liabitities	467,484	260,515	467,477	298,015
Other liabitities	7,474,981	6,607,654	6,084,280	5,601,679
Debt securities issued	7,000,000	7,000,000	7,000,000	7,000,000
Subordinated Liabilities	-	-	-	-
Total Liabilities	372,795,195	358,977,086	367,977,951	355,460,455
Equity				
Share Capital	24,346,512	23,187,155	24,346,512	23,187,155
Share Premium	-	-	-	-
Retained Earning	453,520	1,235,036	368,529	1,241,675
Reserves	17,681,842	16,546,216	17,282,865	16,072,607
Total equity attributable to equity holders	42,481,874	40,968,407	41,997,906	40,501,437
Non Controlling Interests	235,883	225,563	-	-
Total equity	42,717,757	41,193,970	41,997,906	40,501,437
Total Liabilities and Equity	415,512,951	400,171,056	409,975,857	395,961,892

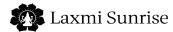


#### **Condensed Consolidated Statement of Profit or Loss**

For the Quarter ended 29 Poush 2081 (13 January 2025)

Amount in Rs '000

	Group					Ba	nk	
Danticulare	Currer		Previous Year	Corresponding	Curren	t Year	Previous Year	Corresponding
Particulars	This Quarter	Upto This	This Quarter	Upto This	This Quarter	Upto This	This Quarter	Upto This
Interest Income	7,156,834	15,071,146	8,946,101	18,430,411	6,995,548	14,718,376	8,784,973	18,115,854
Interest Expenses	(4,541,423)	(9,657,391)	(6,060,024)	(12,596,855)	(4,478,166)	(9,528,259)	(5,992,747)	(12,457,524)
Net Interest Income	2,615,411	5,413,755	2,886,077	5,833,556	2,517,382	5,190,116	2,792,226	5,658,331
Fees & commission Income	709,136	1,373,573	601,150	1,220,124	646,255	1,249,186	586,625	1,118,960
Fees & commission Expenses	(135,246)	(250,888)	(135,947)	(277,037)	(134,571)	(250,213)	(88,055)	(229,258)
Net Fee and Commission Income	573,890	1,122,686	465,203	943,087	511,684	998,973	498,570	889,703
Net Interest, Fee and Commission Income	3,189,300	6,536,441	3,351,280	6,776,643	3,029,065	6,189,089	3,290,796	6,548,033
Net Trading Income	102,773	175,767	80,594	112,582	102,773	175,767	80,594	112,582
Other operating income	98,062	291,543	108,084	237,877	166,876	345,814	79,660	293,789
Total Operating income	3,390,135	7,003,751	3,539,958	7,127,102	3,298,714	6,710,671	3,451,050	6,954,404
Impairment (Charge)/ reversal for loans and other losses	(768,747)	(1,943,814)	(608,889)	(2,757,961)	(761,265)	(1,929,255)	(586,088)	(2,732,609)
Net Operating Income	2,621,388	5,059,937	2,931,070	4,369,141	2,537,449	4,781,415	2,864,963	4,221,795
Operating Expenses								
Personnel Expenses	(1,111,318)	(2,243,381)	(1,105,401)	(1,966,254)	(1,026,049)	(2,061,223)	(1,036,276)	(1,802,336)
Other Operating Expenses	(429,968)	(834,548)	(402,225)	(793,734)	(397,777)	(770,561)	(441,806)	(801,225)
Depreciation & Amortization	(81,060)	(164,756)	(73,951)	(165,245)	(77,544)	(156,615)	(85,944)	(173,182)
Operating profit	999,041	1,817,251	1,349,492	1,443,908	1,036,079	1,793,016	1,300,937	1,445,052
Non Operating Income	3,532	15,357	16,382	15,258	3,528	15,109	5,053	8,278
Non Operating Expenses	(138,058)	(138,548)	-	(139)	(138,058)	(138,548)	-	(139)
Profit before Income Tax	864,515	1,694,060	1,365,874	1,459,026	901,548	1,669,577	1,305,989	1,453,191
Income Tax Expenses	-	-	-	-	-	-	-	-
Current Tax	(286,826)	(537,092)	(355,153)	(412,832)	(275,831)	(507,501)	(349,821)	(393,981)
Deferred Tax	-	-	-	-	-	-	-	-
Profit /(loss) for the period	577,689	1,156,967	1,010,722	1,046,194	625,718	1,162,076	956,168	1,059,210

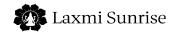


Statement of Comprehensive Income

	Statemen	t of comprehensi	ive meome					
		Gro	up			Ba	ank	Amount in Rs '000
	Curren	t Year	Previous Year	Previous Year Corresponding		Current Year		Corresponding
Particulars	This Quarter	Upto This Quarter (YTD)	This Quarter	Upto This Quarter (YTD)	This Quarter	Upto This Quarter (YTD)	This Quarter	Upto This Quarter (YTD)
Profit or loss for the period	577,689	1,156,967	1,010,722	1,046,194	625,718	1,162,076	956,168	1,059,210
Other comprehensive income								
a) Items that will not be reclassified to profit or loss								
Gains/ (losses) from investments in equity instruments measured at fair value Gains/ (losses) on revaluation	(372,892)	564,874	503,545	(425,185)	(372,892)	564,874	503,545	(425,185)
Actuarial gains/ (losses) on defined benefit plans								
Income Tax relating to above items	111,868	(169,462)	(151,064)	127,556	111,868	(169,462)	(151,064)	127,556
Net other comprehensive income that will not be reclassified to profit or loss	(261,025)	395,412	352,482	(297,630)	(261,025)	395,412	352,482	(297,630)
b) Items that are or may be reclassified to profit or loss Gains/ (losses) on cash flow hedge Exchange gains/ (losses) (arising from translating financial assets of foreign operation) Income tax relating to above items Net other comprehensive income that are or may be reclassified to profit or loss								
c) Share of other comprehensive income of associate accounted as per equited method								
Other comprehensive income for the period, net of income tax	(261,025)	395,412	352,482	(297,630)	(261,025)	395,412	352,482	(297,630)
Total comprehensive income for the period	316,664	1,552,379	1,363,204	748,565	364,693	1,557,488	1,308,650	761,580
Profit Attributable to: Equity holders of the Bank Non-controlling interest	317,214 (550)	1,547,824 4,554	1,360,420 2,784	745,781 2,784	364,693	1,557,488	1,308,650	761,580
Toal	316,664	1,552,379	1,363,204	748,565	364,693	1,557,488	1,308,650	761,580
Earnings per share								
Basic Earnings per share	9.49	9.50	17.44	9.02	10.28	9.55	16.49	9.14
Annualized Basic Earnings per share	9.49	9.50	17.44	9.02	10.28	9.55	16.49	9.14
Diluted Earning per share	9.49	9.50	17.44	9.02	10.28	9.55	16.49	9.14

#### **Ratios as per NRB Directive**

-		Grou	ıp			Ba	nk	
	Currer	Current Year		Corresponding	Curre	nt Year	Previous Year Corresponding	
Particulars	This Quarter	Upto This	This Quarter	Upto This	This Quarter	Upto This	This Quarter	Upto This
		Quarter (YTD)		Quarter (YTD)		Quarter (YTD)		Quarter (YTD)
Capital Fund to RWA		12.11%		12.63%		12.18%		12.67%
Tier 1 Capital to RWA		9.58%		9.65%		9.61%		9.66%
CET 1 Capital to RWA		9.58%		9.65%		9.61%		9.66%
Non Performing Loan (NPL) to toal loan		5.74%		4.73%		5.67%		4.67%
Net Non Performing Loan (NPL) to toal loan		2.10%		1.90%		2.11%		1.84%
Total Loan Loss Provision to total NPL		90.33%		94.46%		90.45%		95.46%
Cost of Funds		4.87%		7.30%		5.05%		7.61%
Credit to Deposit Ratio		80.47%		79.78%		79.19%		78.32%
Base Rate		7.50%		10.04%		7.17%		9.99%
Interest Rate Spread		4.10%		4.30%		3.92%		4.40%
Return on Equity		5.52%		5.39%		5.63%		5.51%
Return on Assets		0.57%		0.56%		0.58%		0.57%



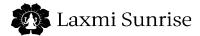
#### Condensed Consolidated Statement of Changes in Equity

For the period from 1 Shrawan 2081 to 29 Poush 2081 (16 July 2024 to 13 January 2025 )

		1010		11111112001 10 2	) i ousii 2001 (i	0 july 202 1 to 15 jul	indui y 2023 j				Α	mount in Rs '000
						Group						
					ibutable to equity	holders of the Bank					Non-	
Particulars	Share Capital	Share premium	General reserve	Exchange Equalisation Reserve	Regulatory reserve	Fair Value Reserve	Revaluation Reserve	Retained earning	Other reserve	Total	controlling interest	Total equity
Balance at Shrawan 1, 2080	21,670,238	-	6,016,966	77,612	2,906,890	1,637,793	330,760	1,796,764	3,952,212	38,389,234	216,081	38,605,315
Profit for the period								2,973,035	-	2,973,035	9,483	2,982,518
Other comprehensive income						(135,350)		210	(157,737)	(292,876)	-	(292,876)
Total comprehensive income	-	-	-	-	-	(135,350)	-	2,973,246	(157,737)	2,680,159	9,483	2,689,642
Contributions from and distributions to owners										-		-
Share issued									-	-		-
Share based payment									-	-		-
Dividends to equity holders									-	-		-
Bonus shares issued	1,516,917							(1,516,917)	-	-	-	-
Cash dividend paid								(82,838)		(82,838)	-	(82,838)
Others (Transfer to/from reserve)	-	-	623,258	13,967	1,111,028	504	-	(1,935,220)	168,314	(18,149)	-	(18,149)
Transfer from merger	-	-	-		-	-	-	-		-	-	-
Total contributions by and distributions	1,516,917	-	623,258	13,967	1,111,028	(134,846)	-	(561,728)	10,577	2,579,172	9,483	2,588,655
Balance at Ashadh end 2081	23,187,155	-	6,640,224	91,579	4,017,918	1,502,946	330,760	1,235,036	3,962,789	40,968,407	225,563	41,193,970
Balance at Shrawan 1, 2081	23,187,155	-	6,640,224	91,579	4,017,918	1,502,946	330,760	1,235,036	3,962,789	40,968,407	225,563	41,193,970
Adjustment								-		-	-	-
Profit for the period								1,152,413		1,152,413	4,554	1,156,967
Other comprehensive income						395,412			-	395,412		395,412
Total comprehensive income	-	-	-	-	-	395,412	-	1,152,413	-	1,547,824	4,554	1,552,379
Contributions from and distributions to owners										-		
Share issued										-		
Share based payment										-		
Dividends to equity holders									-	-		-
Bonus shares issued	1,159,358							(1,159,358)	-	-		-
Cash dividend paid								(64,879)	-	(64,879)		(64,879)
Others (Transfer to/from reserve)	-	-	232,415	10,189	96,831	-	-	(709,693)	400,779	30,521	5,765	36,286
Total contributions by and distributions	1,159,358	-	232,415	10,189	96,831	395,412	-	(781,516)	400,779	1,513,467	10,319	1,523,787
Balance at Poush end 2081	24,346,512	-	6,872,639	101,768	4,114,749	1,898,358	330,760	453,520	4,363,568	42,481,874	235,883	42,717,757

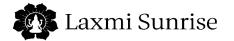
Amount in Rs '000

	Bank								Amount in Rs '000	
				Att	ributable to equity	holders of the Bank				
Particulars	Share Capital	Share premium	General reserve	Exchange Equalisation Reserve	Regulatory reserve	Fair Value Reserve	Revaluation Reserve	Retained earning	Other reserve	Total
Balance at Shrawan 1, 2080	21,670,238	-	5,889,658	77,612	2,894,258	1,637,949	330,760	1,456,991	3,996,125	37,953,591
Profit for the period								2,920,379		2,920,379
Other comprehensive income						(135,813)		210	(157,093)	(292,695)
Total comprehensive income	-	-	-	-	-	(135,813)	-	2,920,589	(157,093)	2,627,684
Contributions from and distributions to owners										-
Share issued										-
Share based payment										-
Dividends to equity holders										-
Bonus shares issued	1,516,917							(1,516,917)		-
Cash dividend paid								(79,838)		(79,838)
Others (Transfer to/from reserve)		-	584,128	13,967	993,646	(53)		(1,539,151)	(52,537)	0.00
Transfer from merger	-		-	-	-		-			-
Total contributions by and distributions	1,516,917	-	584,128	13,967	993,646	(135,865)	-	(215,316)	(209,631)	2,547,846
Balance at Ashadh end 2081	23,187,155	-	6,473,787	91,579	3,887,903	1,502,084	330,760	1,241,675	3,786,495	40,501,437
Balance at Shrawan 1, 2081	23,187,155		6,473,787	91.579	3,887,903	1.502.084	330.760	1,241,675	3,786,495	40,501,437
Adjustment								-		-
Profit for the period								1,162,076		1,162,076
Other comprehensive income						395,412			-	395,412
Total comprehensive income	-	-	-	-	-	395,412	-	1,162,076		1,557,488
Contributions from and distributions to owners										-
Share issued										-
Share based payment										-
Dividends to equity holders										-
Bonus shares issued	1,159,358							(1,159,358)		-
Cash dividend paid								(61,019)		(61,019)
Others (Transfer to/from reserve)	-	-	232,415	10,189	96,831	-		(814,846)	475,412	-
Total contributions by and distributions	1,159,358	-	232,415	10,189	96,831	395,412	-	(873,147)	475,412	1,496,469
Balance at Poush end 2081	24,346,512	-	6,706,202	101,768	3,984,734	1,897,495	330,760	368,529	4,261,906	41,997,906



**Condensed Consolidated Statement of Cash Flows** For the period from 1 Shrawan 2081 to 29 Poush 2081 (16 July 2024 to 13 January 2025 )

			Amount in Rs '000			
	Gr	oup	Bank			
Particulars		Corresponding Previous Year Upto		Corresponding Previous Year Upto		
	Upto This Quarter	This Quarter	Upto This Quarter	This Quarter		
CASH FLOWS FROM OPERATING ACTIVITIES						
Interest received	13,713,479	16,900,793	13,360,708	16,574,871		
Fees and other income received	1,373,573	1,220,124	1,249,186	1,118,960		
Dividend received	-	-	-	-		
Receipts from other operating activities	284,050	214,250	264,859	170,589		
Interest paid	(9,657,391)	(12,596,855)	(9,528,259)	(12,457,524)		
Commission and fees paid	(250,888)	(277,037)	(250,213)	(277,262)		
Cash payment to employees	(2,243,381)	(1,966,254)	(2,061,223)	(1,802,336)		
Other expense paid	(962,777)	(797,115)	(909,110)	(753,361)		
Operating cash flows before changes in operating assets and						
liabilities	2,256,665	2,697,906	2,125,948	2,573,938		
(Increase)/Decrease in operating assets	(20,808,008)	(6,458,842)	(19,384,199)	(5,393,600)		
Due from Nepal Rastra Bank	1,754,854	4,998,854	1,754,854	4,998,854		
Placement with bank and financial institutions	830,412	(4,982,365)	1,693,021	(4,532,219)		
Other trading assets	-	(152,565)	-	(1,000)		
Loan and advances to bank and financial institutions	(548,013)	(309,936)	(444,342)	(890,800)		
Loans and advances to customers	(20,150,154)	(1,680,207)	(20,283,047)	(1,014,167)		
0ther assets	(2,695,108)	(4,332,624)	(2,104,685)	(3,954,268)		
Increase/(Decrease) in operating liabilities	13,778,205	17,282,295	12,456,477	17,069,999		
Due to bank and financial institutions	312,743	502,333	229,820	107,147		
Due to Nepal Rastra Bank	-	-	-	-		
Deposit from customers	12,362,614	14,334,532	11,568,149	14,347,846		
Borrowings	(2,941,722)	(659,455)	(2,941,722)	(659,455)		
Other liabilities	4,044,571	3,104,885	3,600,231	3,274,462		
Net cash flow from operating activities before tax paid	(4,773,138)	13,521,358	(4,801,774)	14,250,337		
Income taxes paid	(790,012)	(710,123)	(739,220)	(713,242)		
Net cash flow from operating activities	(5,563,150)	12,811,235	(5,540,994)	13,537,095		
CASH FLOWS FROM INVESTING ACTIVITIES						
Purchase of investment securities	3,739,287	(6,605,755)	3,826,198	(6,756,374)		
Receipts from sale of investment securities	-	-	-	-		
Purchase of property and equipment	(202,916)	(195,998)	(140,728)	(163,104)		
Receipt from the sale of property and equipment	-	-	-	-		
Purchase of intangible assets	21,060	7,247	25,140	(103)		
Receipt from the sale of intangible assets	-	-	-	-		
Purchase of investment properties	-	-	-	-		
Receipt from the sale of investment properties	(18,367)	(95,027)	(18,367)	(95,027)		
Interest received	333	1,366	333	1,366		
Dividend received	198,617	151,467	271,831	244,060		
Net cash used in investing activities	3,738,014	(6,736,701)	3,964,407	(6,769,183)		
CASH FLOWS FROM FINANCING ACTIVITIES						
Receipt from issue of debt securities	-	-	-	-		
Repayment of debt securities	-	-	-	-		
Receipt from issue of subordinated liabilities	-	-	-	-		
Repayment of subordinated liabilities	-	-	-	-		
Receipt from issue of shares	-	-	-	-		
Dividends paid	-	-	-	-		
Interest paid	-	-	-	-		
Other receipt/payment	-	-	-	-		
Net cash from financing activities	· · ·	-	-	-		
Net increase (decrease) in cash and cash equivalents	(1,825,135)	6,074,534	(1,576,587)	6,767,912		
Cash and cash equivalents at Shrawan 1 2081	15,584,507	18,969,801	15,047,812	18,187,735		
	10,001,007	10,0001	10,011,011	10,107,700		
Effect of exchange rate fluctuations on cash and cash equivalents held	-	-	-	-		



#### Statement of Distributable Proft or Loss For the Qtr end of 29 Poush 2081 (13 January 2025) As per NRB Regulation

	Bar	ık
Particulars	Current Year Upto This Qtr YTD	Previous Year Corresponding Qtr YTD
Net profit or (loss) as per Statement of profit or loss	1,162,076	1,059,210
Appropriations		
a. General Reserve	(232,415)	(211,842)
b. Foreign Exchange Fluctuation Fund	(10,189)	(12,029)
c. Capital Redemption Reserve	-	-
d. Corporate Social Responsibility Fund	(3,189)	(5,391)
e. Employees' Training Fund	-	-
f. Debenture Redemption Reserve	(472,222)	(472,222)
g. Others	-	-
Profit or (Loss) before regulatory adjustment	444,061	357,726
Regulatory Adjustment		
a. Interest receivable (-)/previous accrued interest received (+)	(182,818)	(969,959)
b. Short loan loss provision in accounts (-)/reversal (+)	-	-
c. Short provision for possible losses on investment (-)/reversal (+)	-	-
d. Short loan loss provision on Non Banking Assets (-)/reversal (+)	85,987	(59,867)
e. Deferred tax assets recognised (-)/ reversal (+)	-	-
f. Goodwill recognised (-)/ impairment of Goodwill (+)	-	-
g. Bargain purchase gain recognised (-)/reversal (+)	-	-
h. Acturial loss recognised (-)/reversal (+)	-	-
i. Other (+/-)	-	-
Net Profit for the quarter end available for distribution	347,230	(672,101)
Opening Retained Earning	1,241,675	1,728,332
Adjustments (+/-)	-	(271,341)
Distribution		
Bonus Share Issued	(1,159,358)	(1,516,917)
Cash Dividend Paid	(61,019)	(79,838)
Total Distributable Profit/(Loss) as on quarter end date	368,529	(811,864)
Annualised Distributable Profit/(Loss) per share	1.51%	-3.50%



#### Notes to Interim Financial Statements

For the interim period ended 29 Poush 2081 (13 January 2025)

#### 1. Basis of Preparation

The interim financial statements of the Bank have been prepared on accrual basis of accounting in accordance with Nepal Financial Reporting Standards (NFRS) as published by the Accounting Standards Board (ASB) Nepal and pronounced by The Institute of Chartered Accountants of Nepal (ICAN) and as per the format issued by Nepal Rastra Bank.

The interim financial statements comprise the Condensed Consolidated Statement of Financial Position, Condensed Consolidated Statement of Profit or Loss and Statement of Comprehensive Income, Condensed Consolidated Statement of Changes in Equity, Condensed Consolidated Statement of Cash Flows and the Notes to the Interim Financial Statements.

#### 2. Statement of Compliance

The financial statements have been prepared and approved by the Board of Directors in accordance with Nepal Financial Reporting Standards (NFRS) and as published by the Accounting Standards Board (ASB), Nepal and pronounced by The Institute of Chartered Accountants of Nepal (ICAN) and in the format issued by Nepal Rastra Bank.

These policies have been consistently applied to all the years presented except otherwise stated.

#### 3. Use of Estimates, Assumptions and Judgments

The Bank, under NFRS, is required to apply accounting policies to most appropriately suit its circumstances and operating environment. Further, the Bank is required to make judgments in respect of items where the choice of specific policy, accounting estimate or assumption to be followed could materially affect the financial statements. This may later be determined that a different choice could have been more appropriate.

The accounting policies have been included in the relevant notes for each item of the interim financial statements and the effect and nature of the changes, if any, have been disclosed.

The NFRS requires the Bank to make estimates and assumptions that will affect the assets, liabilities, disclosure of contingent assets and liabilities, and profit or loss as reported in the interim financial statements. The Bank applies estimates in preparing and presenting the interim financial statements and such estimates and underlying assumptions are reviewed periodically. The revision to accounting estimates are recognized in the period in which the estimates are revised and are applied prospectively.

Disclosures of the accounting estimates have been included in the relevant sections of the notes wherever the estimates have been applied along with the nature and effect of changes of accounting estimates, if any.



#### 4. Changes in Accounting Policies

The Bank is required to adopt and apply the accounting policies in conformity with Nepal Financial Reporting Framework (NFRS). The accounting policies are applied consistently with changes, if any and are disclosed with the financial impact to the extent possible. When policies are not guided by the reporting framework, NFRS, other reporting standards and generally accounting principles are followed.

#### 5. Significant Accounting Policies

#### 5.1 Basis of Measurement

The financial statements have been prepared on historical cost basis except for the following material items in the statement of financial position:

- derivative financial instruments are measured at fair value.
- financial instruments at fair value through profit or loss are measured at fair value
- investment property is measured at fair value.
- liabilities for cash-settled share-based payment arrangements are measured at fair value
- the liability for defined benefit obligations is recognized as the present value of the defined benefit obligation less the net total of the plan assets, plus unrecognized actuarial gains, less unrecognized past service cost and unrecognized actuarial losses.

#### 5.2 Basis of Consolidation

#### a. Business Combination

Business combinations are accounted for using the acquisition method as at the acquisition date i.e. when control is transferred to the Bank. Control is the power to govern the financial and operating policies of an entity to obtain benefits from its activities. In assessing control, the Group takes into consideration potential voting rights that currently are exercisable.

The Bank measures goodwill at the acquisition date as:

- the fair value of the consideration transferred, plus
- the recognized amount of any non-controlling interests in the acquire, plus
- if the business combination is achieved in stages, the fair value of the preexisting equity interest in the acquire, less
- the net recognized amount (generally fair value) of the identifiable assets acquired and liabilities assumed.
- When the excess is negative, a bargain purchase gain is recognized immediately in profit or loss.
- The consideration transferred does not include amounts related to the settlement of preexisting relationships. Such amounts are generally recognized in profit or loss.
- Transaction costs, other than those associated with the issue of debt or equity securities, that the Bank incurs in connection with a business combination are expensed as incurred.



• Any contingent consideration payable is measured at fair value at the acquisition date. If the contingent consideration is classified as equity, then it is not re-measured, and settlement is accounted for within equity. Otherwise, subsequent changes in the fair value of the contingent consideration are recognized in profit or loss.

#### b. Non-Controlling Interest (NCI)

For each business combination, the Bank elects to measure any non-controlling interests in the acquiree either:

- at fair value; or
- at their proportionate share of the acquire identifiable net assets, which are generally at fair value.

Changes in the Bank's interest in a subsidiary that do not result in a loss of control are accounted for as transactions with owners in their capacity as owners. Adjustments to non-controlling interests are based on a proportionate amount of the net assets of the subsidiary. No adjustments are made to goodwill and no gain or loss is recognized in profit or loss.

#### c. Subsidiaries

Subsidiaries are the entities controlled by the Bank. The Bank controls an entity if it is exposed, or has rights, to variable returns from its involvement with the investee and has the ability to affect those returns through its power over the investee. The Financial Statements of subsidiaries are included in the Consolidated Financial Statements from the date that control commences until the date that control ceases.

The Bank reassesses whether it has control if there are changes to one or more of the elements of control. In preparing the consolidated financial statements, the financial statements are combined line by line by adding the like items of assets, liabilities, equity, income, expenses and cash flows of the parent with those of its subsidiary. The carrying amount of the parent's investment in subsidiary and the parent's portion of equity of subsidiary are eliminated in full. All intra group assets and liabilities, equity, income, expenses and cash flows relating to transactions between entities of the group (such as interest income and technical fee) are eliminated in full while preparing the consolidated financial statements.

#### d. Loss of Control

Upon the loss of control, the Bank derecognizes the assets and liabilities of the subsidiary, carrying amount of non-controlling interests and the cumulative translation differences recorded in equity related to the subsidiary. Further parent's share of components previously recognized in Other Comprehensive Income (OCI) is reclassified to profit or loss or retained earnings as appropriate. Any surplus or deficit arising on the loss of control is recognized in the profit or loss. If the Group retains any interest in the previous subsidiary, then such interest is measured at fair value at the date that control is lost. Subsequently, it is accounted for as an equity-accounted investee or in accordance with the Group's accounting policy for financial instruments depending on the level of influence retained.



#### e. Special Purpose Entities

Special purpose entities (SPEs) are entities that are created to accomplish a narrow and well-defined objective. An SPE is consolidated if, based on an evaluation of the substance of its relationship with the Bank and the SPE's risks and rewards, the Bank concludes that it controls the SPE.

The following circumstances may indicate a relationship in which, in substance, the Bank controls and consequently consolidates an SPE:

- The activities of the SPE are being conducted on behalf of the Bank according to it specific business needs so that the Bank obtains benefits from the SPE's operation.
- The Bank has the decision-making powers to obtain the majority of the benefits of the activities of the SPE or, by setting up an 'autopilot' mechanism, the Bank has delegated these decision-making powers.
- The Bank has rights to obtain the majority of the benefits of the SPE and therefore may be exposed to risks incident to the activities of the SPE.
- The Bank retains the majority of the residual or ownership risks related to the SPE or its assets in order to obtain benefits from its activities.

#### f. Transaction Elimination on Consolidation

All intra-group balances and transactions, and any unrealized income and expenses (except for foreign currency transaction gains or losses) arising from intra-group transactions are eliminated in preparing the consolidated financial statements. Unrealized losses are eliminated in the same way as unrealized gains, but only to the extent that there is no evidence of impairment.

#### 5.3 Cash and Cash equivalent

Cash and cash equivalents include cash in hand, balances with B/FIs, money at call & short notice and highly liquid financial assets with original maturities of three months or less from the acquisition dates that are subject to an insignificant risk of changes in their fair value and are used by the Bank in the management of its short-term commitments.

Cash and cash equivalents are carried at amortized cost in the statement of financial position.

#### 5.4 Financial Assets and Financial Liabilities

#### A. Recognition

The Bank initially recognizes a financial asset or a financial liability in its statement of financial position when, and only when, it becomes party to the contractual provisions of the instrument. The Bank initially recognize loans and advances, deposits and debt securities/ subordinated liabilities issued on the date that they are originated which is the date that the Bank becomes party to the contractual provisions of the instruments. Investments in equity instruments, bonds, debenture, Government securities, NRB bond or deposit auction, reverse repos, outright purchase are recognized on trade date at which the Bank commits to purchase/ acquire the financial assets.



Regular way purchase and sale of financial assets are recognized on trade date at which the Bank commits to purchase or sell the asset.

#### B. Classification

#### I. Financial Assets

The Bank classifies the financial assets as subsequently measured at amortized cost or fair value on the basis of the Bank's business model for managing the financial assets and the contractual cash flow characteristics of the financial assets.

The two classes of financial assets are as follows;

#### i. Financial assets measured at amortized cost

The Bank classifies a financial asset measured at amortized cost if both of the following conditions are met:

- The asset is held within a business model whose objective is to hold assets in order to collect contractual cash flows and
- The contractual terms of the financial asset give rise on specified dates to cash flows that are solely payments of principal and interest on the principal amount outstanding.

#### ii. Financial asset measured at fair value

Financial assets other than those measured at amortized cost are measured at fair value. Financial assets measured at fair value are further classified into two categories as below:

#### • Financial assets at fair value through profit or loss.

Financial assets are classified as fair value through profit or loss (FVTPL) if they are held for trading or are designated at fair value through profit or loss. Upon initial recognition, transaction cost is directly attributable to the acquisition are recognized in profit or loss as incurred. Such assets are subsequently measured at fair value and changes in fair value are recognized in Statement of Profit or Loss.

#### • Financial assets at fair value through other comprehensive income

Investment in an equity instrument that is not held for trading and at the initial recognition, the Bank makes an irrevocable election that the subsequent changes in fair value of the instrument is to be recognized in other comprehensive income are classified as financial assets at fair value though other comprehensive income. Such assets are subsequently measured at fair value and changes in fair value are recognized in other comprehensive income.

#### II. Financial Liabilities

The Bank classifies its financial liabilities, other than financial guarantees and loan commitments, as follows:



#### • Financial Liabilities at Fair Value through Profit or Loss

Financial liabilities are classified as fair value through profit or loss if they are held for trading or are designated at fair value through profit or loss. Upon initial recognition, transaction costs are directly attributable to the acquisition are recognized in Statement of Profit or Loss as incurred. Subsequent changes in fair value is recognized at profit or loss

#### • Financial Liabilities measured at amortized cost

All financial liabilities other than measured at fair value though profit or loss are classified as subsequently measured at amortized cost using effective interest rate method.

#### C. Measurement

#### i. Initial Measurement

A financial asset or financial liability is measured initially at fair value plus or minus, for an item not at fair value through profit or loss, transaction costs that are directly attributable to its acquisition or issue. Transaction cost in relation to financial assets and liabilities at fair value through profit or loss are recognized in Statement of Profit or Loss.

#### ii. Subsequent Measurement

A financial asset or financial liability is subsequently measured either at fair value or at amortized cost based on the classification of the financial asset or liability. Financial asset or liability classified as measured at amortized cost is subsequently measured at amortized cost using effective interest rate method.

The amortized cost of a financial asset or financial liability is the amount at which the financial asset or financial liability is measured at initial recognition minus principal repayments, plus or minus the cumulative amortization using the effective interest method of any difference between that initial amount and the maturity amount, and minus any reduction for impairment or uncollectibility.

Financial assets classified at fair value are subsequently measured at fair value. The subsequent changes in fair value of financial assets at fair value through profit or loss are recognized in Statement of Profit or Loss whereas of financial assets at fair value through other comprehensive income are recognized in other comprehensive income.

#### 5.4.1 Derecognition

#### **Derecognition of Financial Assets**

The Bank derecognizes a financial asset when the contractual rights to the cash flows from the financial asset expire, or it transfers the rights to receive the contractual cash flows in a transaction in which substantially all the risks and rewards of ownership of the financial asset are transferred or in which the Bank neither transfers nor retains substantially all the risks and rewards of ownership and it does not retain control of the financial asset.



Any interest in such transferred financial assets that qualify for derecognition that is created or retained by the Bank is recognized as a separate asset or liability. On derecognition of a financial asset, the difference between the carrying amount of the asset (or the carrying amount allocated to the portion of the asset transferred), and the sum of (i) the consideration received (including any new asset obtained less any new liability assumed) and (ii) any cumulative gain or loss that had been recognized in other comprehensive income is recognized in profit or loss.

In transactions in which the Bank neither retains nor transfers substantially all the risks and rewards of ownership of a financial asset and it retains control over the asset, the Bank continues to recognize the asset to the extent of its continuing involvement, determined by the extent to which it is exposed to changes in the value of the transferred asset.

#### **Derecognition of Financial Liabilities**

A financial liability is derecognized when the obligation under the liability is discharged or canceled or expired. Where an existing financial liability is replaced by another from the same lender on substantially different terms, or the terms of an existing liability are substantially modified, such an exchange or modification is treated as a derecognition of the original liability and the recognition of a new liability. The difference between the carrying value of the original financial liability and the consideration paid is recognized in Statement of Profit or Loss.

#### 5.4.2 Determination of Fair Value

Fair value is the amount for which an asset could be exchanged, or a liability settled, between knowledgeable, willing parties in an arm's length transaction on the measurement date. The fair value of a liability reflects its non-performance risk

The fair values are determined according to the following hierarchy:

**Level 1** fair value measurements are those derived from unadjusted quoted prices in active markets for identical assets or liabilities.

**Level 2** valuations are those with quoted prices for similar instruments in active markets or quoted prices for identical or similar instruments in inactive markets and financial instruments valued using models where all significant inputs are observable.

**Level 3** portfolios are those where at least one input, which could have a significant effect on the instrument's valuation, is not based on observable market data.

When available, the Bank measures the fair value of an instrument using quoted prices in an active market for that instrument. A market is regarded as active if quoted prices are readily and regularly available and represent actual and regularly occurring market transactions on an arm's length basis. If a market for a financial instrument is not active, the Bank establishes fair value using a valuation technique. Valuation techniques include using recent arm's length transactions between knowledgeable, willing parties (if available), reference to the current fair value of other instruments that are substantially the same, discounted cash flow analyses.



The best evidence of the fair value of a financial instrument at initial recognition is the transaction price – i.e. the fair value of the consideration given or received. However, in some cases, the fair value of a financial instrument on initial recognition may be different to its transaction price. If such fair value is evidenced by comparison with other observable current market transactions in the same instrument (without modification) or based on a valuation technique whose variables include only data from observable markets, then the difference is recognized in profit or loss on initial recognition of the instrument. In other cases, the difference is not recognized in profit or loss immediately but is recognized over the life of the instrument on an appropriate basis or when the instrument is redeemed, transferred or sold, or the fair value becomes observable.

All unquoted equity investments are recorded at cost, considering the non-trading of promoter shares up to the date of balance sheet, the market price of such shares could not be ascertained with certainty. Hence, these investments are recognized at cost net of impairment, if any.

#### 5.4.3 Impairment

At each reporting date the Bank assesses whether there is any indication that an asset may have been impaired. If such indication exists, the recoverable amount is determined. A financial asset or a group of financial assets is impaired and impairment losses are incurred if, and only if, there is objective evidence of impairment as a result of one or more events occurring after the initial recognition of the asset (a loss event), and that loss event (or events) has an impact on the estimated future cash flows of the financial asset or group of financial assets that can be reliably estimated.

The Bank considers the following factors in assessing objective evidence of impairment:

- Whether the counterparty is in default of principal or interest payments.
- When a counterparty files for bankruptcy and this would avoid or delay discharge of its obligation.
- Where the Bank initiates legal recourse of recovery in respect of a credit obligation of the counterpart.
- Where the Bank consents to a restructuring of the obligation, resulting in a diminished financial obligation, demonstrated by a material forgiveness of debt or postponement of scheduled payments.
- Where there is observable data indicating that there is a measurable decrease in the estimated future cash flows of a group of financial assets, although the decrease cannot yet be identified with specific individual financial assets.

The Bank considers evidence of impairment for loans and advances and held-to-maturity investment securities at both a specific asset and collective level. All individually significant loans and advances and held-to-maturity investment securities are assessed for specific impairment. Those found not to be specifically impaired are then collectively assessed for any impairment that has been incurred but not yet identified.

Loans and advances and held-to-maturity investment securities that are not individually significant are collectively assessed for impairment by grouping together loans and advances and held-tomaturity investment securities with similar risk characteristics. Impairment test is done on annual



basis for trade receivables and other financial assets based on the internal and external indication observed.

In assessing collective impairment, the Bank uses statistical modeling of historical trends of the probability of default, the timing of recoveries and the amount of loss incurred, adjusted for management's judgment as to whether current economic and credit conditions are such that the actual losses are likely to be greater or less than suggested by historical trends. Default rates, loss rates and the expected timing of future recoveries are regularly benchmarked against actual outcomes to ensure that they remain appropriate.

#### a) Impairment losses on assets measured at amortized cost

#### As per NFRS 9

Financial assets carried at amortized cost (such as amounts due from Banks, loans and advances to customers as well as held-to-maturity investments is impaired, and impairment losses are recognized, only if there is objective evidence as a result of one or more events that occurred after the initial recognition of the asset. The amount of the loss is measured as the difference between the asset's carrying amount and the deemed recoverable value of loan.

The recoverable value of loan is estimated on the basis of realizable value of collateral and the conduct of the borrower/past experience of the bank. Assets that are individually assessed and for which no impairment exists are grouped with financial assets with similar credit risk characteristics and collectively assessed for impairment. The credit risk statistics for each group of the loan and advances are determined by management prudently being based on the past experience. For the purpose of collective assessment of impairment bank has categorized assets in to six broad products as follows:

If, in a subsequent year, the amount of the estimated impairment loss increases or decreases because of an event occurring after the impairment was recognized, the previously recognized impairment loss is increased or reduced by adjusting the other reserves and funds (impairment reserve) in other comprehensive income and statement of changes in equity. If a future write–off is later recovered, the recovery is credited to the 'Income Statement'.

#### As per Loan Loss Provision of Nepal Rastra Bank

Loan loss provisions in respect of non-performing loans and advances are based on management's assessment of the degree of impairment of the loans and advances, subject to the minimum provisioning level prescribed in relevant NRB guidelines. Provision is made for possible losses on loans and advances including bills purchased at 1% to 100% on the basis of classification of loans and advances, overdraft and bills purchased in accordance with NRB directives.

#### **Policies Adopted**

Loans and advances have been presented net of impairments. Impairments have been calculated at higher of amount under Loan Loss Provisioning requirements as per NRB Directive #2 or as per NFRS 9 as required by NFRS 9- Expected Credit Loss Related Guidelines, 2024 issued by Nepal Rastra Bank.



# b) Impairment of investment in equity instrument classified as fair value through other comprehensive income

Where objective evidence of impairment exists for available-for-sale financial assets, the cumulative loss (measured as the difference between the amortized cost and the current fair value, less any impairment loss on that financial asset previously recognized in the statement of profit or loss) is reclassified from equity and recognized in the profit or loss. A significant or prolonged decline in the fair value of an equity security below its cost is considered, among other factors in assessing objective evidence of impairment for equity securities.

If, in a subsequent period, the fair value of a debt instrument classified as available-for-sale increases and the increase can be objectively related to an event occurring after the impairment loss was recognized, the impairment loss is reversed through the statement of profit or loss. Impairment losses recognized in the profit or loss on equity instruments are not reversed through the profit or loss.

#### 5.5 Trading Assets

Trading assets and liabilities are those assets and liabilities that the Bank acquires or incurs principally for the purpose of selling or repurchasing in the near term or holds as part of a portfolio that is managed together for short-term profit or position taking.

Trading assets and liabilities are initially recognized at fair value and subsequently measured at fair value in the statement of financial position, with transaction costs recognized in profit or loss. All changes in fair value are recognized as part of net trading income in profit or loss as regarded as fair value through profit & loss account.

#### 5.6 Derivatives Assets and Derivative Liabilities

Derivatives held for risk management purposes include all derivative assets and liabilities that are not classified as trading assets or liabilities. Derivatives held for risk management purposes are measured at fair value in the statement of financial position.

Considering the requirement of NFRS 9 for qualification of hedge accounting and cost benefits along with materiality, Bank has not adopted hedge accounting for certain derivatives held for risk management.

#### 5.7 **Property and Equipment**

#### a. Recognition and Measurement

The cost of an item of property and equipment shall be recognized as an asset, initially recognized at cost, if, and only if:

- it is probable that future economic benefits associated with the item will flow to the entity; and
- the cost of the item can be measured reliably.



Cost includes expenditure that is directly attributable to the acquisition of the asset. The cost of selfconstructed assets includes the following:

- the cost of materials and direct labor;
- any other costs directly attributable to bringing the assets to a working condition for their intended use;
- when the Bank has an obligation to remove the asset or restore the site, an estimate of the costs of dismantling and removing the items and restoring the site on which they are located; and
- Capitalized borrowing costs.

The Bank adopts cost model for entire class of property and equipment. Neither class of the property and equipment is measured at revaluation model nor is their fair value measured at the reporting date. The items of property and equipment are measured at cost less accumulated depreciation and any accumulated impairment losses.

Purchased software that is integral to the functionality of the related equipment is capitalized as part of that equipment.

Subsequent expenditure is capitalized if it is probable that the future economic benefits from the expenditure will flow to the Bank. Ongoing repairs and maintenance to keep the assets in working condition are expensed as incurred. Any gain or loss on disposal of an item of property and equipment (calculated as the difference between the net proceeds from disposal and the carrying amount of the item) is recognized within other income in profit or loss.

Assets with a value of less than NPR 25,000 are charged off to revenue irrespective of their useful life in the year of purchase.

#### b. Capital Work in Progress

Fixed assets under construction and cost of assets not ready for use are shown as capital work in progress.

#### c. Depreciation

Depreciation on other assets is calculated using the straight- line method to allocate their cost to their residual values over their estimated useful life as per management judgment as follows:

Nature of Assets	Useful Life (years)
Furniture	5
Equipment	5
Vehicles*	5
Computers	5
Building	40



Leasehold

Lower of 5 years or lease period

\* Residual Value of Vehicles is expected to remain at 30% of Cost at the end of estimated useful life.

Depreciation on new assets shall commence from the month subsequent to the month in which the assets is acquired or capitalized. Where assets are disposed off, depreciation shall be calculated upto the month preceding the month of such disposal.

#### d. Derecognition

The carrying amount of Property and Equipment shall be derecognized on disposal or when no future economic benefits are expected from its use or disposal. The gain or loss arising from derecognition of an item of property and equipment shall be included in profit or loss when the item is derecognized (unless on a sale & lease back). The gain shall not be classified as revenue.

Depreciation method, useful lives and residual value are reviewed at each reporting date and adjusted, if any.

#### 5.8 Intangible Assets/ Goodwill

#### Goodwill

Any excess of the cost of acquisition over the fair values of the identifiable net assets acquired in Business Combination is recognized as goodwill. Following initial recognition, goodwill is measured at cost less any accumulated impairment losses.

Goodwill is reviewed for impairment annually, or more frequently, if events or changes in circumstances indicate that the carrying value may be impaired.

#### Acquired Intangible Assets

Intangible assets are initially measured at fair value, which reflects market expectations of the probability that the future economic benefits embodied in the asset will flow to the Bank and are amortized on the basis of their expected useful lives.

#### **Computer software**

Acquired computer software licenses are capitalized on the basis of the costs incurred to acquire and bring to use the specific software. Costs associated with the development of software are capitalized where it is probable that it will generate future economic benefits in excess of its cost. Computer software costs are amortized on the basis of expected useful life. Costs associated with maintaining software are recognized as an expense as incurred.

At each reporting date, these assets are assessed for indicators of impairment. In the event that an asset's carrying amount is determined to be greater than its recoverable amount, the asset is written down immediately.



Software is amortized on a straight-line basis in profit or loss over its estimated useful life, from the date that it is available for use. The estimated useful life of software for the current and comparative periods is five years. Software assets with costs less than Rs. 25,000 are charged off on purchases as revenue expenditure.

Amortization methods, useful lives and residual values are reviewed at each reporting date and adjusted if appropriate.

#### 5.9 Investment Property/Non-Current Assets Held for Sale

#### **Investment Property**

Investment properties include land or land and buildings other than those classified as property and equipment and non-current assets held for sale. Generally, it includes land, land and building acquired by the Bank as non-banking assets but not sold as on the reporting date.

The Bank holds investment property that has been acquired through enforcement of security over the loans and advances.

#### Non-Current Assets Held for Sale

Non-current assets (such as property) and disposal groups (including both the assets and liabilities of the disposal groups) are classified as held for sale and measured at the lower of their carrying amount and fair value less cost to sell when: (i) their carrying amounts will be recovered principally through sale; (ii) they are available-for-sale in their present condition; and (iii) their sale is highly probable.

Immediately before the initial classification as held for sale, the carrying amounts of the assets (or assets and liabilities in a disposal group) are measured in accordance with the applicable accounting policies described above.

#### 5.10 Income Tax

Tax expense comprises current and deferred tax. Current tax and deferred tax are recognized in profit or loss except to the extent that they relate to items recognized directly in equity or in other comprehensive income.

#### a. Current Tax

Current tax is the expected tax payable or recoverable on the taxable income or loss for the year, using tax rates enacted or substantively enacted at the reporting date, and any adjustment to tax payable in respect of previous years. Current tax payable also includes any tax liability arising from the declaration of dividends.

#### b. Deferred Tax



Deferred tax is recognized in respect of temporary differences between the carrying amounts of assets and liabilities for financial reporting purposes and the amounts used for taxation purposes. Deferred income tax is determined using tax rate applicable to the Bank as at the reporting date which is expected to apply when the related deferred income tax asset is realized or the deferred income tax liability is settled.

Deferred tax assets are recognized where it is probable that future taxable profit will be available against which the temporary differences can be utilized.

#### 5.11 Deposits, debts securities issued and subordinated liabilities

#### a. Deposits

The Bank accepts deposits from its customers under account, current, term deposits and margin accounts which allows money to be deposited and withdrawn by the account holder. These transactions are recorded on the bank's books, and the resulting balance is recorded as a liability for the Bank and represents the amount owed by the Bank to the customer.

#### b. Debt Securities Issued

It includes debentures, bonds or other debt securities issued by the Bank. Deposits, debt securities issued, and subordinated liabilities are initially measured at fair value minus incremental direct transaction costs, and subsequently measured at their amortized cost using the effective interest method, except where the Group designates liabilities at fair value through profit or loss. However, debentures issued by the bank are subordinate to the deposits from customer.

#### c. Subordinated Liabilities

Subordinated liabilities are those liabilities which at the event of winding up are subordinate to the claims of depositors, debt securities issued and other creditors. The bank does not have any of such subordinated liabilities.

#### 5.12 **Provisions**

The Bank recognizes a provision if, as a result of past event, the Bank has a present constructive or legal obligation that can be reliability measured and it is probable that an outflow of economic benefit will be required to settle the obligation.

A disclosure for contingent liability is made when there is a possible obligation or a present obligation that may but probably will not require an outflow of resources. When there is a possible obligation or a present obligation in respect of which the likelihood of outflow of resources is remote, no provision or disclosure is made.

A provision for onerous contract is recognized when the expected benefits to be derived by the Bank from a contract are lower than the unavoidable cost of meeting its obligation under the contract.

Provisions are reviewed at each reporting date and adjusted to reflect the current best estimate. If it is no longer probable that an outflow of resources would be required to settle the obligation, the provision is reversed. Contingent assets are not recognized in the financial statements. However,



contingent assets are assessed continually and if it is virtually certain that an inflow of economic benefits will arise, the asset and related income are recognized in the period in which the change occurs.

#### 5.13 Revenue Recognition

Revenue is the gross inflow of economic benefits during the period arising from the course of the ordinary activities of an entity when those inflows result in increases in equity, other than increases relating to contributions from equity participants. Revenue is recognized to the extent it is probable that the economic benefits will flow to the Bank and the revenue can be reliably measured. Revenue is not recognized during the period in which its recoverability of income is not probable. The Bank's revenue comprises of interest income, fees and commission, foreign exchange income, cards income, remittance income, bancassurance commission, etc. and the bases of incomes recognition are as follows:

#### a. Interest Income

Interest income on available-for-sale assets and financial assets held at amortized cost shall be recognized using the bank's normal interest rate which is very close to effective interest rate using effective interest rate method.

For income from loans and advances to customers, initial charges are not amortized over the life of the loan and advances as the income so recognized closely approximates the income that would have been derived under effective interest rate method. The difference is not considered material. The Bank considers that the cost of exact calculation of effective interest rate method exceeds the benefit that would be derived from such compliance.

The effective interest method is a method of calculating the amortized cost of a financial asset or a financial liability and of allocating the interest income or interest expense over the relevant period. The effective interest rate is the rate that discounts estimated future cash payments or receipts through the expected life of the financial instrument or, when appropriate, a shorter period, to the net carrying amount of the financial asset or financial liability. When calculating the effective interest rate, the Bank estimates cash flows considering all contractual terms of the financial instrument (for example, prepayment options) but does not consider future credit losses.

Interest income on loans and advances classified under Stage 1 and Stage 2 has been calculated on accrual basis and for loans and advances under Stage 3 is calculated on actual receipt basis as per NFRS 9- Expected Credit Loss Related Guidelines, 2024 issued by Nepal Rastra Bank.

Gains and losses arising from changes in the fair value of financial instruments held at fair value through profit or loss are included in the statement of profit or loss in the period in which they arise. Contractual interest income and expense on financial instruments held at fair value through profit or loss is recognized within net interest income.

#### b. Fees & Commission

Fees and commissions are recognized on an accrual basis when the service has been provided or significant act performed whenever the benefit exceeds cost in determining such value. Whenever,



the cost of recognizing fees and commissions on an accrual basis exceeds the benefit in determining such value, the fees and commissions are charged off during the year.

All the commission incomes are accounted for on accrual basis except for the commission income less than NPR 250,000 or having tenure of less than 1 year which is recognized on cash basis.

#### c. Dividend Income

Dividend incomes are recognized when right to receive such dividend is established. Usually this is the ex-dividend date for equity securities. Dividends are presented in net trading income, net income from other financial instruments at fair value through profit or loss or other revenue based on the underlying classification of the equity investment.

#### d. Net Trading Income

Net trading income comprises gains less losses related to trading assets and liabilities, and includes all realized and unrealized fair value changes, interest, dividends and foreign exchange differences.

#### e. Net Income from other financial instrument at fair value through Profit or Loss

Net income from other financial instruments at fair value through profit or loss relates to nontrading derivatives held for risk management purposes that do not form part of qualifying hedge relationships and financial assets and liabilities designated at fair value through profit or loss. It includes all realized and unrealized fair value changes, interest, dividends and foreign exchange differences.

#### 5.14 Interest expense

Interest expense on all financial liabilities including deposits are recognized in profit or loss using effective interest rate method. Interest expense on all trading liabilities are considered to be incidental to the Bank's trading operations and are presented together with all other changes in fair value of trading assets and liabilities in net trading income.

#### 5.15 Employees Benefits

#### a. Short Term Employee Benefits

Short term employee benefit obligations are measured on an undiscounted basis and are expensed as the related service is provided. A liability is also recognized for the amount expected to be paid under bonus required by the Bonus Act, 2030 to pay the amount as a result of past service provided by the employee and the obligation can be estimated reliably under short term employee benefits.

Short-term employee benefits include all the following items (if payable within 12 months after the end of the reporting period):

- wages, salaries and social security contributions,
- paid annual leave and paid sick leave,



- profit-sharing and bonuses and
- non-monetary benefits

#### b. Post-Employment Benefits

Post-employment benefit plan includes the followings;

#### i. Defined Contribution Plan

A defined contribution plan is a post-employment benefit plan under which the Bank pays fixed contributions into a separate entity and has no legal or constructive obligation to pay further amounts. Obligations for contributions to defined contribution plans are recognized as personnel expenses in profit or loss in the periods during which related services are rendered. Contributions to a defined contribution plan that are due more than 12 months after the end of the reporting period in which the employees render the service are discounted to their present value.

All employees of the Bank are entitled to receive benefits under the provident fund, a defined contribution plan, in which both the employee and the Bank contribute monthly at a pre-determined rate of 10% of the basic salary. The Bank does not assume any future liability for provident fund benefits other than its annual contribution.

#### ii. Defined Benefit plan

A defined benefit plan is a post-employment benefit plan other than a defined contribution plan. The Bank's net obligation in respect of defined benefit plans is calculated separately for each plan by estimating the amount of future benefit that employees have earned in return for their service in the current and prior periods. That benefit is discounted to determine its present value. Any unrecognized past service costs and the fair value of any plan assets are deducted.

The Bank recognizes all actuarial gains and losses net of deferred tax arising from defined benefit plans immediately in other comprehensive income and all expenses related to defined benefit plans in employee benefit expense in profit or loss.

The Bank recognizes gains and losses on the curtailment or settlement of a defined benefit plan when the curtailment or settlement occurs. The gain or loss on curtailment or settlement comprises any resulting change in the fair value of plan assets, any change in the present value of the defined benefit obligation, any related actuarial gains and losses and any past service cost that had not previously been recognized.

#### iii. Termination Benefits

Termination benefits are recognized as an expense when the Bank is demonstrably committed, without realistic possibility of withdrawal, to a formal detailed plan to either terminate employment before the normal retirement date, or to provide termination benefits as a result of an offer made to encourage voluntary redundancy. Termination benefits for voluntary redundancies are recognized



as an expense if the Bank has made an offer of voluntary redundancy, it is probable that the offer will be accepted, and the number of acceptances can be estimated reliably. If benefits are payable more than 12 months after the reporting date, then they are discounted to their present value.

#### 5.16 Leases

Lease payments under an operating lease shall be recognized as an expense on a straight-line basis over the lease term unless either:

(a) Another systematic basis is more representative of the time pattern of the user's benefit even if the payments to the lessors are not on that basis; or

(b) The payments to the lessor are structured to increase in line with expected general inflation to compensate for the lessor's expected inflationary cost increases. If payments to the lessor vary because of factors other than general inflation, then this condition is not met.

Majority of lease agreements entered by the Banks are with the clause of normal increment which the management assumes are in line with the lessor's expected inflationary cost increases.

#### 5.17 Foreign Currency Translation

The financial statements are presented in Nepalese Rupees (NPR).

Transactions in foreign currencies are initially recorded at the functional currency rate of exchange ruling at the date of the transaction. Monetary assets and liabilities denominated in foreign currencies are retranslated at the functional currency rate of exchange at the statement of financial position date.

Foreign exchange gains and losses resulting from the settlement of such transactions, and from the translation at year-end exchange rates of monetary assets and liabilities denominated in foreign currencies are recognized in the statement of profit or loss.

Non-monetary assets and liabilities are translated at historical exchange rates if held at historical cost, or year-end exchange rates if held at fair value, and the resulting foreign exchange gains and losses are recognized in either the statement of profit or loss or shareholders' equity depending on the treatment of the gain or loss on the asset or liability.

#### 5.18 Financial guarantee and loan commitment

Financial guarantees are contracts that require the Bank to make specified payments to reimburse the holder for a loss it incurs because a specified debtor fails to make payment when due in accordance with the terms of a debt instrument. Loan commitments are firm commitments to provide credit under pre-specified terms and conditions.

Loan commitment is the commitment where the Bank has confirmed its intention to provide funds to a customer or on behalf of a customer in the form of loans, overdrafts, future guarantees, whether



cancellable or not, or letters of credit and the Bank has not made payments at the reporting date, those instruments are included in these financial statements as commitments.

#### 5.19 Share Capital and Reserves

The Bank classifies capital instruments as financial liabilities or equity instruments in accordance with the substance of the contractual terms of the instruments. Equity is defined as residual interest in total assets of the Bank after deducting all its liabilities. Common shares are classified as equity of the Bank and distributions thereon are presented in statement of changes in equity.

Dividends on ordinary shares and preference shares classified as equity are recognized in equity in the period in which they are declared.

Incremental costs directly attributable to the issue of an equity instrument are deducted from the initial measurement of the equity instruments considering the tax benefits achieved thereon.

The reserves include retained earnings and other statutory reserves such as general reserve, debenture redemption reserve, foreign exchange equalization reserve, regulatory reserve, investment adjustment reserve, CSR reserve etc.

#### 5.20 Earnings per share including diluted earnings per share

The Bank presents basic and diluted earnings per share (EPS) data for its ordinary shares. The basic EPS is calculated by dividing the profit or loss attributable to ordinary shareholders of the Bank by the weighted average number of ordinary shares outstanding during the period. Diluted EPS is determined by adjusting the profit or loss attributable to ordinary shareholders and the weighted average number of ordinary shares outstanding for the effects of all dilutive potential ordinary shares.



#### 6. **Segmental Information**

### 6.1.1 General Information

The bank has identified its segments on the basis of its geographical business presence in seven provinces of the country.

#### 6.1.2 Information about profit or loss, assets and liabilities

							Amount	t in Rs' 000
	Koshi P	Koshi Province		Madhesh Province		Province	Gandaki Province	
Particulars	Current Quarter	Corresponding Previous Quarter	Current Quarter	Corresponding Previous Quarter	Current Quarter	Corresponding Previous Quarter	Current Quarter	Corresponding Previous Quarter
Revenues from external customers	1,747,644	2,314,798	1,447,435	1,929,269	11,635,514	12,972,447	599,914	822,800
Intersegment revenues	328,220	510,909	289,872	512,717	(455,525)	(1,343,678)	(52,571)	113,418
Segment profit /(loss) before tax	340,132	663,046	369,736	319,403	824,004	421,079	50,833	21,516
Segment assets	31,606,944	33,080,741	15,747,417	7,255,381	316,688,642	301,947,108	16,306,458	4,019,790
Segment liabilities	30,106,066	31,567,215	16,557,352	7,913,236	278,051,304	266,753,815	15,225,468	2,898,345

							Amount	in Rs' 000	
	Lumbini	Lumbini Province		Karnali Province Sudurpash			Το	Total	
Particulars	Current Quarter	Corresponding Previous Quarter	Current Quarter	Corresponding Previous Quarter	Current Quarter	Corresponding Previous Quarter	Current Quarter	Corresponding Previous Quarter	
Revenues from external customers	543,873	853,715	166,476	214,488	348,285	533,669	16,489,143	19,641,185	
Intersegment revenues	(57,327)	111,122	(96,668)	(50,583)	43,999	146,095	-	-	
Segment profit /(loss) before tax	32,728	(320,953)	(3,543)	23,675	55,687	325,424	1,669,577	1,453,191	
Segment assets	15,696,307	9,786,352	7,277,600	7,720,257	6,652,490	15,687,723	409,975,857	379,497,353	
Segment liabilities	14,764,880	8,826,377	6,866,610	7,375,883	6,406,272	15,527,148	367,977,951	340,862,019	



### 6.1.3 Reconciliation of reportable segment profit or loss

		Amount in Rs '000
Particulars	Current Quarter	Corresponding Previous Year Quarter
Total Profit before tax for reportable segments	1,669,577	1,453,191
Profit before tax for other segments	-	-
Elimination of inter-segment profit	-	-
Elimination of discontinued operation	-	-
Unallocated Amounts	-	-
Other Corporate Expenses	-	-
Profit before tax	1,669,577	1,453,191

#### 7. Concentration of Deposits and Borrowings

### A. Concentration of Borrowings

Amount in Rs '000	
<b>Current Year</b>	<b>Previous Year</b>
6,190,266	8,060,076
1.79%	2.56%
	<b>Current Year</b> 6,190,266

#### **B.** Concentration of Credit Exposures

	Amount in Rs '000	
Particulars	<b>Current Year</b>	Previous Year
Total Exposures to twenty largest borrowers		
a. As per group (related party)	56,238,383	49,211,011
b. As per individual customer	39,023,002	30,053,714
Percentage of exposures to twenty largest borrowers to Total		
Loans and Advances		
a. As per group (related party)	20.31%	19.20%
b. As per individual customer	14.09%	11.73%

#### **C.** Concentration of Deposits

		Amount in Rs '000
Particulars	<b>Current Year</b>	Previous Year
Total Exposures to twenty largest depositors		
a. Group-wise	60,696,577	58,959,953
b. As per individual customer	60,696,577	58,959,953
Percentage of exposures to twenty largest depositors to Total		
Deposits		
a. As per group (related party)	17.58%	18.73%
b. As per individual customer	17.58%	18.73%



#### 8. Related Party Disclosures

The Bank identifies its Board of Directors, Key Management Personnel comprising of the CEO and other executive officials and its Subsidiary Companies as the related parties under the requirements of NAS 24.

All members of the Board of Directors are non-executive directors and no executive compensation is paid to the directors. The directors are paid Meeting Fees for their attendances in meeting of the Board of Directors and other Board Level Committees. In addition, the directors are reimbursed with telephone expenses and travelling expenses incurred for attending the meetings of the Board of Directors and other Board Level Committees in case of directors other than those based in Kathmandu.

The Key Management Personnel including the CEO are paid monetary and non-monetary compensations according to the bank's Human Resource Policy and employment terms and conditions.

The bank's subsidiaries include Laxmi Sunrise Capital Limited (LSCL), Laxmi Laghubitta Bittiya Sanstha Ltd (LLBS) and Sunrise Securities Ltd (SSL). The bank holds 70% share ownership in LLBS and 100% share ownership in SCL, LCML and SSL. All transactions between the bank and its subsidiaries are executed at arm's length principle. The bank has extended loan facility to its subsidiary LLBS. All the subsidiaries maintain deposit balances with the bank. The bank has undergone various Service Level Agreements (SLA) with LSCL for RTS and other services. The bank has deputed its officials in the management teams of SSL.

#### 9. Dividends paid (aggregate or per share) separately for ordinary shares and other shares

The Bank has not proposed or paid any dividends upto the end of the interim period during the current Financial Year.

#### 10. Issues, repurchases and repayments of debt and equity securities

The Bank has not issued, repurchased or repaid any debt or equity securities during the reporting period.

#### **11.** Events after reporting period

The Bank monitors and assesses events that may have potential impact to qualify as adjusting and/or non-adjusting events after the end of the reporting period. All adjusting events are adjusted in the books with additional disclosures and non-adjusting material events are disclosed in the notes with possible financial impact, to the extent ascertainable.

There are no other material events that have occurred subsequent to the reporting date till the publication of this interim financial statement.



# 12. Effect of changes in the composition of the entity during the interim period including merger and acquisition

There is no change in composition of the entity during the review period.